

Electric - Qmax 25 m³/h - (110 USgpm) - Hmax 16 m (52 ft) Code 8381064096



Product Data

Suction port Threaded - 1"1/2 ISO 228 (BSP) Delivery port Threaded - 1"1/2 ISO 228 (BSP) Qmax 25 m³/h - 416 l/min (110 USgpm) Hmax 16 m (52 ft) Solids handling 20 mm (0.8") Motor power 1.1 kW - 1.5 HP Motor type **IEC** standard Winding for inverters **Cast iron frame** Motor brand WEG W22 Premium Weight 32 kg (67 lb)

Indicative picture of the product

Close-coupled self-priming centrifugal pump with electric motor

Characteristics

The J series self-priming centrifugal pumps are used in applications where a rapid priming capacity is required from demanding suction heights combined with the ability to transfer and manage polluted fluids, dirty and abrasives with suspended large diameter solids. The system is based on an inspectable pump casing which also acts as a water tank allowing a first quick priming without auxiliary systems, simplifying management of the system and reducing the time for maintenance. Within the physically permitted suction height limits, J pumps are a more comfortable and reliable solution than submersible pumps and vertical submersed impeller pumps.

Benefits

impeller

1) Rapid self-priming Without foot valve up to a height of 7.5 m (24.5 ft)

2) High resistance To abrasive liquids which are turbid and sandy

3) Semi-open impeller High thickness casting impact resistant

4) Wear plate Easily replaceable stainless steel wear plate,

front to the impeller **5) Easy maintenance** Removable front cover for direct access to the

Applications

Industry:

clean, dirty, sandy, muddy, neutral, alkaline, acidic liquids; low viscous petroleum products, solvents even if dirty; milk of lime, caustic soda; washing, cooling, recirculation, smoke scrubbing.

Treatment:

pumping polluted corrosive wastewater containing sand, mud or solids in suspension; dosing neutralizing liquids; pumping out settled sludge.

Naval:

loading and unloading; bilge pumping; washing, firefighting, stripping, sanitary duty and circulation.

Agriculture:

surface irrigation; liquid manure oxygenation; transfer and spraying liquid manure or fertilizers; distribution of liquid animal feed; transfer of wine must; washing.

Varisco S.r.I. has certified its Quality, Environment and Safety Management System in accordance with the requirements of the international standard ISO 9001-14001-45001, recognized by the Lloyd Register.

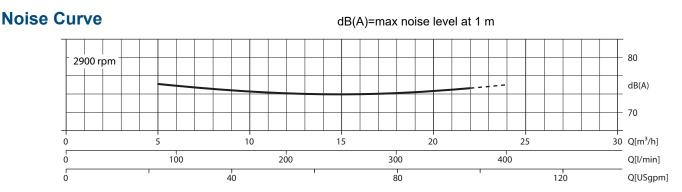
Data sheet: code 8381064096 © Varisco S.r.l. 2021

www.varisco.it

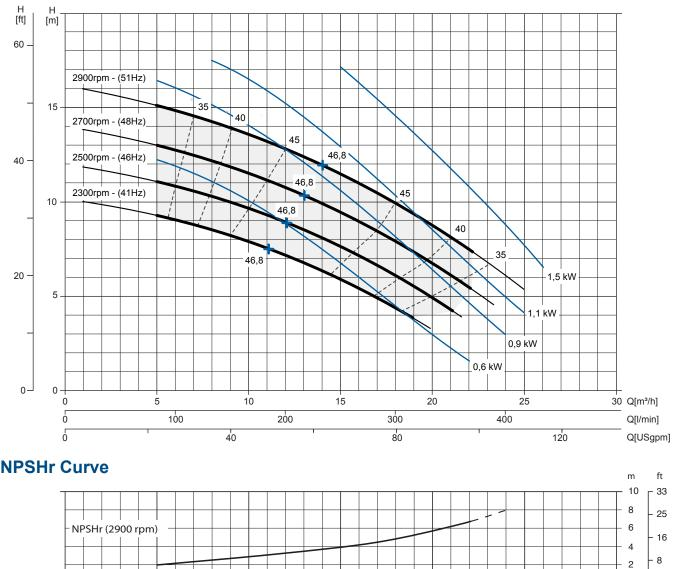
PERFORMANCE CURVES



Test according to UNI EN ISO 9906 standard - level 2B Test liquid: clean water, density 1.000 kg/m³ Spherical solids handling: D.20 mm (0.8") Priming time (2.900 rpm): **26s from 1,5 m (5 ft)** Installed power: **1.1 kW - 1.5 HP (2900 rpm)**







15

20

300

80

25

120

400

40

10

200

5

100

0 L0

30 Q[m3/h]

Q[l/min]

Q[USgpm]

Data sheet: code 8381064096 © Varisco S.r.l. 2021

0

0

0



TECHNICAL DATA

.....

Pump

1 unip	
Pump model	J 1-110 B10
Qmax [2.900 rpm]	25 m³/h - 416 l/min (110 USgpm)
Hmax [2.900 rpm]	16 m (52 ft)
Suction port	Threaded - 1"1/2 ISO 228 (BSP)
Delivery port	Threaded - 1"1/2 ISO 228 (BSP)
Impeller type	Semi-open. 3 vanes
Solids handling	20 mm (0.8")
Casing	ASTM A351 CF3M stainless steel + zinc anodes
Impeller	ASTM A351 CF3M stainless steel
Wear plate	AISI 316L stainless steel
Non-return valve	Check-valve. FKM
Shaft	SAF 2205 stainless steel
Mechanical seal	Silicon carbide / Silicon carbide
Elastomers	FKM
Lubrication	Grease

Motor

Mains supply (Three-phase)	220 VD/380 VY ± 5%	230 VD/400 VY ± 10%	240 VD/415 VY ± 5%
Frequency (Nominal speed)		50 Hz ± 3% / 2.900 rpm	
Absorbed current	4.21/2.43 A	4.23/2.43 A	4.06/2.35 A
Starting Current Is/In	6.6	6.8	7.7
Efficiency (100%)	82.7% (IE3)	82.7% (IE3)	83.4% (IE3)
Model	WEG W22 Premium		
Standards	IEC 60034-1		
Construction	Cast iron. TEFC		
Mounting arrangement	IM 2101 B34		
No. poles	2		
Rated power	1.1 kW - 1.5 HP		
Degree of protection	IP55		
Markings	CE. UL. CSA. EAC		
Insulation class/Temperature	F/80°K		
Duty type	Continuous - S1 Variable - suitable for inverter use (30-50 Hz)		
Temperature sensors		PTC, available as option	

Arrangement

•••••••••••••••••••••••••••••••••••••••	
Model	Close-coupled N
Dimensions	171 x 484 x 236 mm (6.73 x 19 x 9.28 ")
Coating	Polyurethane enamel, average thickness of 100 µm
Color	RAL 5010 blue (standard)
Features	Close-coupled with rigid coupling "N"
Height connection	0.17 m (0.55 ft)

Optionals

Flanged ports DN40 PN16 EN1092-2 Type B	cod. 10042789
Flanged ports 1"1/2 ANSI B16.1 Class 150 R.F.	cod. 10042825
Automatic mechanical seal greaser	cod. 10008316
Integrated VSD motor inverter	Available by 2021

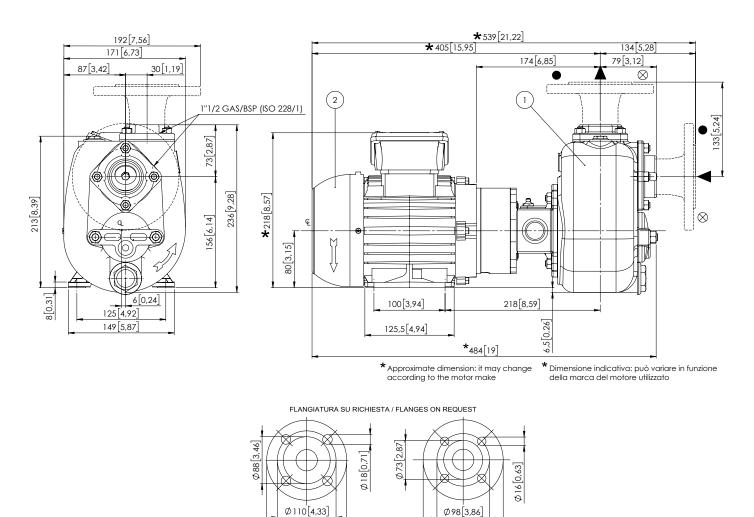
Weight

Net weight	32 kg (67 lb)



DIMENSIONS

mm [in]



PACKAGING DIMENSIONS

Dimensions

JE 1-110 B10 NT20 (L x W x H mm) Gross weight (pump + packing)

